Effects of wastewater quality on Henna (Lawsonia inermis L.) germination and seedling growth: a case study, Tunisia

Nidhal Marzougui¹, Sonia Sabbahi¹, Fardaous Guasmi², Arwa Hammami¹, Mansour Haddad², Saloua Rejeb¹

¹Laboratory of Valorization of Unconventional Waters, Institut National de Recherches en Génie Rural, Eaux et Forêts, BP 10, 2080 Ariana, Tunisia

²Laboratory of Arid and Oases Cropping, Institut des Régions Arides, 4119 Medenine, Tunisia

Abstract— Water resources scarcity led countries like Tunisia to adopt a policy of water economy by increasing the use of treated wastewater in agricultural irrigation. In this context, we studied the effects of raw and secondary treated urban and industrial wastewaters and fresh waters (distilled and well waters used as control) on the germination and seedling growth of Lawsonia inermis. The seeds were used untreated or pretreated with 0.5% H_2SO_4 , concentrated H_2SO_4 and soaked in distilled water prior to germination. Germination was conducted at 25°C during 7 days under conditions of dark and light. Germination rate, moisture content, root and shoot lengths were measured in different experimental conditions crossing seed pre-treatment, water quality and incubation condition. The R software was used to perform three classification factors ANOVA, Pearson correlation analysis and multiple linear regression analysis. Results showed that the best germination performance was obtained when the seeds were pretreated by $0.5\% H_2SO_4$, watered by treated urban wastewater and exposed to light. Treated urban wastewater had a best contribution to germination rate considered model than fresh water and the other wastewaters types tested. So at the stage of early growth treated urban wastewater could be considered as potent water for Lawsonia inermis irrigation.

Keywords— Germination, raw and treated wastewaters, R software, seedling growth, urban and industrial wastewaters.

I. INTRODUCTION

Water resources management in many arid and semi-arid regions had a big challenge for a long time due to water shortage problems [1]. To address this problem, many countries such as Tunisia introduced adaptation policies focused on alleviating pressure on conventional water resources, reuse of unconventional water, transfers between basins, desalination and pollution control [2].

Reuse of treated wastewater began in Tunisia in the early sixties, applied in agriculture and progressively being developed in industrial, municipal and urban applications [3]. Currently a total of 112 wastewater treatment plants (WWTPs) are located throughout Tunisia with a wastewater capacity of 300 million m³ per year and producing a volume of 243 million m³ of treated wastewater. Only a volume of 60 million m³ were reused, 33% for agricultural irrigation [3].

Vol-3, Issue-1, Jan-Feb- 2018

ISSN: 2456-1878

Physico-chemical and biological wastewater characteristics reflect its environmental impacts and its effects on crops when it is reused for agriculture irrigation. For this, Tunisia has developed a standard for agricultural reuse, the NT 106.03 [4]. Reuse of treated wastewater for irrigation may have many beneficial effects such as the increase of the organic matter content of the soil and the positive effects on growth and yield of different plant species [5, 6]. Taking into account the benefits and drawbacks of the irrigation with treated wastewater leads to consider that some crops are more prone to contamination than other by Metal Trace Elements (MTE) and pathogens which may still remain in the treated wastewater [7] such as crops with the edible parts exposed to the contaminated soil after wastewater irrigation like leafy and tuberous vegetables [8, 9]. The World Health Organization (WHO) guidelines for the safe use of wastewater in agriculture recommended restrictions for crops, especially those eaten raw [10]. So in several countries around the world (Mexico, Peru, Tunisia, Saudi Arabia, etc.), treated wastewaters are used mainly for irrigation of green areas, forage and industrial crops [11] and also for human food crops knowing that the degree of pre-application treatment is an important factor in the planning, design, and management of wastewater irrigation systems [12]. In Tunisia the 1994 order from the Ministry of Agriculture and Water Resources listed crops that can be irrigated with treated wastewater, including industrial crops such as Lawsonia

Vol-3, Issue-1, Jan-Feb- 2018 ISSN: 2456-1878

inermis L., cereals, forages, fruit trees provided that they are not irrigated by spraying, forest trees, flowers and herbs [13]. The effect of treated wastewater irrigation on plants can be evaluated by standardized biotests used as indicators for wastewater reuse [14]. The crop germination inhibition is one of the approaches used to evaluate the toxicity of an effluent used as potential alternative to fresh water especially for water shortage areas [15]. According to [15] and [16], exposure to urban and industrial effluents had an inhibitory effect on germination by delaying it and leading to reduce the fresh weight of seedlings of several plant species namely Solanum lycopersicum, Trifolium pratense, Triticum aestivum, Secale cereale, Pisum sativum, Trigonella foenum-graecum, Hordeum vulgare, Brassica juncea, Brassica napus, Coriandrum sativum and Nigella sativa. Henna (Lawsonia inermis) is mainly cultivated in India, the Middle East and the Mediteranean [17]. In Tunisia, this plant has been cultivated since 1400 BCE for many traditional and commercial uses. The total area planted with L. inermis in this country was estimated to 500 hectares on 5 million hectares of arable land [18]. The present study aimed to evaluate the application effects of raw and treated urban and industrial wastewater on the germination and early growth of Henna (L. inermis) seeds pretreated with 0.5% H₂SO₄, concentrated H₂SO₄ or soaked in distilled water. The experiment was conducted under conditions of light and darkness.

II. MATERIALS AND METHODS

2.1 Sampling: plant material, fresh water and wastewater samples

The L. inermis seeds used in this study were collected in 2015 year from a local cultivar of the oasis of Chenini in Gabes southeast Tunisia and stored in hermetically sealed containers under ambient laboratory condition with temperature varying from 15 °C to 35 °C respectively in winter and summer seasons. For the germination tests, fresh water types used as control for comparison were distilled water (pH = 7.07; electrical conductivity = 0.38mS/cm) and well water (WW) set up in the experimental site of Oued Souhil in Nabeul, Tunisia. The wastewater types used in this study were raw (RUW) and secondary treated urban wastewater (TUW) and raw (RIW) and secondary treated industrial wastewater (TIW). Water and wastewaters samples were collected in polyethylene bottles. Urban wastewater samples were effluents collected from a Tunisian WWTP (activated sludge) located in Hammamet region (Fig. 1) with supply water of 90% domestic and 10% touristic origins. Industrial wastewater samples were collected from a WWTP (facultative pond) of Moknine region (Fig. 1) with 70% of water supply from textile industry and 30% of domestic

origin. "Fig. 1" presented the inter-annual mean rainfall of the locations of water sampling points in Tunisia and Table 1 summarized the main characteristics of the studied effluents.

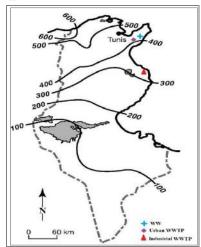


Fig. 1: Map of the inter-annual mean rainfall (mm) of Tunisia with the locations of water sampling points.

Notes: WW: well water; WWTP: wastewater treatment plant.

2.2. Physicochemical parameters and methods of analysis

The physicochemical parameters were measured in the Research Laboratory of Valorization of Unconventional Waters in National Research Institute of Rural Engineering, Waters and Forests in Tunis according to Standards Methods. The pH and electrical conductivity (EC) measurements were determined according to the protocols of AFNOR NF T90-008 [19] and NF T90-031 [20] using respectively the pH-meter Adwa 1000 (Romania) and the conductivity-type meter WTW LF330 (Germany). The chemical oxygen demand (COD), biochemical oxygen demand during 5 days (BOD₅) and total suspended solids (TSS) were measured respectively according to the protocols of AFNOR NF T 90-101 [21], NF EN 1899-1 [22] and NF EN 872 [23] in the laboratories of the National Sanitation Utility of Tunisia (ONAS). Chlorides were tittered according to Mohr method [24]. The concentrations of sodium (Na+) and potassium (K⁺) ions were measured flame spectrophotometry method [25] using flame photometer Jenway PFP7 (U.K.).

Vol-3, Issue-1, Jan-Feb- 2018

Table.001: Comparison of mean concentrations of physico-chemical parameters of the well water and wastewater samples used for germination tests to agricultural irrigation reuse Tunisian standard NT 106.03 - 1989.

Water samples Parameters	Well water	Raw urban wastewater	Secondary treated urban wastewater	Raw industrial wastewater	Secondary treated industrial wastewater	Maximum levels for irrigation according to NT 106.03 [4]
рН	7.87	7.01	7.12	7.85	8.01	6.5 - 8.5
EC (mS/cm)	4.35	2.83	2.77	6.21	5.48	7
COD (mg O ₂ /l)	3.7	425	45	1076	330	90
BOD ₅ (mg O ₂ /l)	5.9	139	7	467	117	30
TSS (mg/l)	0	196	7	440	90	30
Na ⁺ (mg/l)	547.56	636.18	616.3	1258.58	1178.48	NS
Mg^{2+} (mg/l)	2.82	36.29	30.75	92 .25	49.2	NS
Ca ²⁺ (mg/l)	12.252	26.05	25.05	75.15	70.14	NS
SAR	36.66	18.89	19.49	22.97	26.37	NS
K ⁺ (mg/l)	29.76	26.1	24.5	53.11	50.85	NS
NH ₄ ⁺ (mg/l)	3.26	37.03	21.78	40.3	16.33	NS
Cl ⁻ (mg/l)	1050	500	450	1250	1050	2000
HCO ₃ - (mg/l)	504.9	1285.2	1101.6	1244	945.72	NS
Cd ²⁺ (mg/l)	0.015	0.006	0.006	0.012	0.011	0.01
Co ²⁺ (mg/l)	0.033	0.015	0.014	0.031	0.028	0.1
Cr ²⁺ (mg/l)	0.104	0.026	0.024	0.052	0.011	0.1
Cu ²⁺ (mg/l)	0.016	0.007	0.001	0.132	0.026	0.5
Fe ³⁺ (mg/l)	0.048	0.274	0.14	0.201	0.179	5
Mn ²⁺ (mg/l)	0.008	0.0084	0.01	0.099	0.062	0.5
Ni ²⁺ (mg/l)	0.032	0.024	0.022	0.166	0.058	0.2
Pb ²⁺ (mg/l)	0.116	0.038	0.037	0.063	0.054	1
Zn^{2+} (mg/l)	0.042	3.55	3.35	10.7	4.5	5

WWTP: Wastewater treatment plant; EC: Electrical conductivity; COD: Chemical oxygen demand; BOD₅: Biochemical oxygen demand during 5 days; TSS: Total suspended solids; NS: not stated; SAR: Sodium absorption ratio =

$$\frac{\text{Na}^{+}}{\sqrt{\sqrt{(Ca^{2} + Mg^{2} +)/2}}}$$

The concentrations of calcium (Ca²⁺) and magnesium (Mg²⁺) ions were determined by complexometric EDTA (Chem-Lab) titration using basic medium [26]. The bicarbonate ions (HCO₃-) concentration was performed by volumetric titration using sulfuric acid (H₂SO₄) (Honeywell) and methyl orange (Acros Organics) [26]. The metallic trace elements were performed by atomic absorption spectrophotometry (PerkinElmer A Analyst 400, U.S.A.) [27].

2.3. Germination tests

For germination tests, fresh water and wastewater samples were filtered through Whatman paper No.1 (filter mesh= 11 μm) and kept at 25°C. Healthy and uniform

Henna seeds were selected and sterilized with HgCl₂ (Prolabo) solution at 0.1% and thoroughly washed with sterilized distilled water to avoid surface contamination. Henna seeds freshly harvested show physiological dormancy and their pre-treatment permit to reduce dormancy [28]. Therefore the seeds were subjected to different pre-treatments: (i) some were treated for few seconds with concentrated H₂SO₄ (Honeywell, 18.1 mol/l) then thoroughly washed with distilled water [29], (ii) others were soaked in 0.5% H₂SO₄ (Honeywell) for 48 h then washed with distilled water [28], and (iii) others were soaked in distilled water for 7 days [28]. Untreated seeds served as control during the germination tests. For each pre-treatment, 40 seeds were placed equidistantly on

soaked filter paper in Petri dishes and were irrigated with 2 ml of fresh water and wastewater samples previously described (Fig. 2a). The seeds, irrigated with distilled water and well water, were taken as control. Six replicate were taken for each pre-treatment. Then Petri dishes were placed in growth chamber (Memmert, Germany) at 25°C for 7 days and maintained in the dark. The same experiment was done under light conditions (Fig. 2b). Germinated seeds were counted and germination rate was calculated and expressed in percentage following the formula: $G = [NT \times 100]/N$, where G is the germination rate, NT the number of seedlings emerging on day and N the day after planting [30]. The root and shoot lengths and fresh weight were recorded after 7 days. Dry weight of seedlings was taken after keeping seeds in hot air oven at 80°C for 24 h. The moisture content was obtained by difference between fresh weight and dry weight.

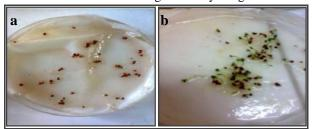


Fig. 2: (a) Lawsonia inermis seeds put in germination; (b) Seeds after 7 days of germination in the light.

2.4. Statistical analysis

The studied statistical model includes three dependant factors (seeds pre-treatment, water quality and incubation condition) explaining the variations of four quantitative variables which are germination rate, moisture content, root and shoot lengths. Data normality of each quantitative variable was assessed through the Shapiro-Wilks test. A three classification factors ANOVA was performed to study the variability of the response variables according to the dependent factors. The relationship between quantitative variables was evaluated by Pearson's correlation analysis. Changes in the germination rate were explained and predicted through a multiple linear regression analysis involving the rest of the studied parameters. The multivariate regression analysis model is developed following the equation:

 $y = β_0 + β_1 x_1 + ... + β_n x_n + ε$ [31] where y the dependent variable, xi the independent variable, $β_i$ the parameter and ε the error. Statistical analyses were performed using version 3.3.2 of R software [32].

III. RESULTS

3.1. Characterization of fresh water and wastewater samples used for germination tests

The measured physicochemical parameters and their concentrations obtained in fresh water and wastewater

samples used for the germination tests are shown in Table 1. All results were compared with standardized levels for treated wastewater quality found in accordance with the Tunisian regulations NT 106.03 governing agricultural reuse of TWW [4]. Generally, the wastewater collected at the tested WWTPs is slightly alkaline. The pH varies between 7 and 8 with an average value of 7.57. Electrical conductivity (EC) values varied from 2.7 to 6.2 mS/cm with an average of 4.37 mS/cm. Sodium (Na+) concentrations varied from 547.56 to 1258.58 mg/l with a mean value of 847.42 mg/l. Chloride (Cl⁻) levels were between 450 and 1250 mg/l with an average of 1720 mg/l lower than the critical value of 2000 mg/l for the chloride amount in treated wastewater reused in agriculture according to NT 106.03 [4]. Values of the sodium adsorption ratio (SAR) were varying from 18.89 to 36.66 meq/l with a mean of 24.87 meq/l. Potassium (K+) concentrations varied from 24.5 to 53.11 mg/l with an average of 36.86 mg/l, bicarbonates (HCO₃-) levels ranged from 504.9 to 1285.2 mg/l with a mean of 1016.28 mg/l and ammonium (NH₄⁺) levels were between 3.26 and 40.3 mg/l with an average of 23.74 mg/l (Table 1). Concentrations of the MTE such as Cd²⁺, Co²⁺, Cr²⁺, Cu²⁺, Fe³⁺, Mn²⁺, Ni²⁺, Pb²⁺ and Zn²⁺ were within the 0.001 - 10.7 mg/l interval. Overall, values were below the thresholds accepted of the Tunisian regulations and the only excess was noted for Zn²⁺ in RIW (10.7 mg/l; Table 1). Results showed also that wastewaters used in the biotests presented chemical oxygen demand (COD) levels which ranged from 45 to 1076 mg O₂/l with a mean value of 469 mg O₂/l, biochemical oxygen demand (BOD₅) levels were between 7 and 467 mg O₂/l with an average of 182.5 mg O₂/l and total suspended solids (TSS) levels varied from 7 to 440 mg/l with a mean value of 183.25 mg/l. Only concentrations of COD, BOD₅ and TSS contained in WW and TUW were with the limit of the Tunisian regulations NT 106.03 [4] (Table 1). The comparison of well water and wastewater types tested throughout this study between them showed that well water presented high pH, SAR and chloride values, low COD, BOD₅ and TSS values and high concentrations of Cd²⁺, Co²⁺, Cr²⁺ and Pb²⁺ (Table 1). Analyzed urban wastewaters had low pH, EC and SAR values, high concentrations of HCO₃- and Fe³⁺, low COD, BOD₅ and TSS values and low concentrations of Cd²⁺, Co²⁺, Cr²⁺, Cu²⁺ and Pb²⁺ (Table 1). The studied industrial wastewaters presented high concentrations of Na⁺, Cl⁻, Mg²⁺, Ca²⁺, K⁺ and NH₄⁺, very high COD, BOD₅ and TSS values in addition to high concentrations of Cu²⁺, Mn²⁺, Ni²⁺ and Zn²⁺ (Table 1). Investigation of Table 1 indicates that reuse of TUW is acceptable according to pH, EC, COD, BOD₅, TSS, Cl⁻ and all analyzed MTE concentrations.

3.2. Water quality effects on germination and seedling growth

The statistical model includes seven variables, three of them are qualitative and four are quantitative. Water quality, incubation condition and seeds pre-treatment explain variations of the independent parameters germination rate, moisture content, root and shoot lengths. "Fig. 3A" showed that the seeds untreated and incubated in darkness did not germinate independently on irrigation water while the maximum germination rate (99.16%) was reached when Henna seeds were pretreated with 0.5% H₂SO₄ under light condition and irrigated with distilled water and treated urban wastewater. The ANOVA test showed that germination rate variation was significant depending on incubation condition (p < 0.05) and was not significant on the seeds pre-treatment (p =(0.07) and water quality (p = 0.37). The interactions between the studied factors water quality, incubation condition and seeds pre-treatment, taken in pairs or thirds, were not significant either (p > 0.05).

The moisture content varied from 0 mg when the seeds were untreated and put in germination under darkness condition with all types of irrigation water mentioned above to 0.3 mg when they were pretreated with 0.5% H₂SO₄, put in germination under light condition and irrigated with distilled water (Fig. 3B). Moisture content variations were significant according to the type of seeds pre-treatment (ANOVA, p < 0.05) and the incubation condition (at 25°C for 7 days under dark or light) (p <0.05). Whereas there was no significant variations with the irrigation water quality (p = 0.15). In addition the interaction of seeds pre-treatment and incubation condition factors had significant effect on moisture content variation of L. inermis germinating seeds (p <0.05) but interactions between seeds pre-treatment and water quality; water quality and incubation condition and finally the three studied factors together did not affect significantly moisture content variations (p > 0.05).

For root length, the minimum value (0 cm) was obtained when the seeds were untreated and put for germination under darkness condition independently on irrigation water. However pre-treatment of seeds with concentrated H₂SO₄ (18.1 mol/l) for germination under darkness condition and irrigated with distilled water allowed us to reach a maximum length of 0.56 cm (Fig. 3C). The ANOVA test showed that root length did not present significant variations with the three studied factors water quality, incubation condition and seeds pre-treatment

taken separately, in pairs or thirds (p > 0.05).

Concerning shoot length variations, the minimum value (0 cm) was observed for untreated seeds and put for germination in darkness independently on irrigation water. The maximum value (1.16 cm) was reached for seeds pretreated by distilled water for 7 days, irrigated with distilled water too and germinated under light condition (Fig. 3D). Shoot length varied in a highly significant way with seeds pre-treatment and incubation condition (ANOVA, p < 0.01) and significantly depended on water quality (p < 0.05). "Fig. 3D" showed that the shoot length of L. inermis seeds decreased under all tested wastewater types mentioned above and used for irrigation. Only interaction between seeds pre-treatment and incubation condition factors was significant (ANOVA, p < 0.05). Interactions between them and water quality taken in pairs or thirds were found not significant (ANOVA, p > 0.05).

Vol-3, Issue-1, Jan-Feb- 2018

ISSN: 2456-1878

Pearson correlation analysis revealed that all quantitative variables (germination rate, moisture content, root and shoot lengths) were significantly correlated to each other. High positive correlations were noted between germination rate and moisture content ($p=1.2.10^{-12}$, r=0.81), moisture content and root length ($p=3.6.10^{-11}$, r=0.78) and moisture content and shoot length ($p=2.1.10^{-12}$, r=0.81). Root and shoot lengths presented very high significant positive correlation between them ($p=2.2.10^{-16}$, r=0.95).

The examination of the contributions importance of the variables to the model mentioned above revealed that Moisture content showed the best contribution with an absolute value of the coefficient β (beta) of 204.255, followed by the scores received from Root length (β = 49.107), Shoot length ($\beta = 35.198$), Incubation condition $(\beta = 27.405)$, Seeds pre-treatment $(\beta = 2.731)$ and Water quality ($\beta = 0.302$). The regression equation was obtained as follows: Germination rate = -30.63 - 0.302 Water quality + 2.731 Seeds pre-treatment + 27.405 Incubation condition + 204.255 Moisture content - 35.198 Shoot length + 49.107 Root length, where the Germination rate is predicted with certain values of Water quality (DW = 1, WW = 2, RUW = 3, TUW = 4, RIW = 5 and TIW = 6), Seeds pre-treatment (untreated seeds = 1, seeds imbibed in distilled water for 7 days = 2, seeds soaked in 0.5% H_2SO_4 for 48 h = 3 and seeds treated for few seconds with concentrated $H_2SO_4 = 4$) and Incubation condition (darkness = 1 and light = 2).

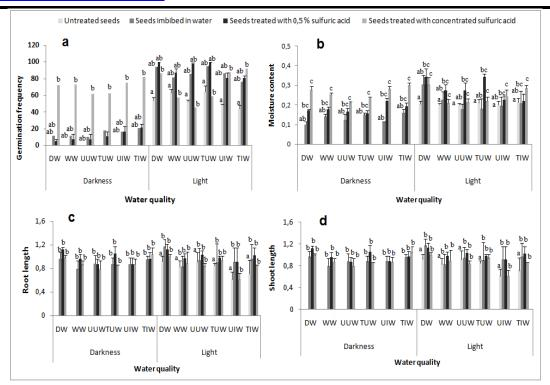


Fig. 3: Effects of water quality, incubation condition (light / darkness) and seeds pretreatment on (a) germination rate, (b) moisture content, (c) root and (d) shoot lengths of Lawsonia inermis seeds.

Notes: DW: seeds irrigated with distilled water, WW: well water, RUW: raw urban wastewater, TUW: secondary treated urban wastewater, RIW: raw industrial wastewater, TIU: secondary treated industrial wastewater. Means (\pm SD) followed by the same letter are not significantly different at the p < 0.05 level, as determined by Tukey's HSD test.

IV. DISCUSSION

Results showed that fresh water and wastewaters used in the germination tests were slightly alkaline with pH values varying from 7 to 8. Park et al. (2014) [33] considered that the shape and availability of nutrients contained in the irrigation water depend on the pH value that it should be between 5.5 and 6.5, values with which the solubility of most micronutrients is optimal. In addition Akinyemi and Souley (2014) [34] reported that irrigation water outside the pH range of 4.5-8.5 can cause nutritional imbalance or contain toxic ions. Electrical conductivity (EC) informs about water total soluble salt concentration (Rhoades, 1996). Based on NT 106.03 electrical conductivity threshold, EC values of the analyzed water and wastewaters allows their use for agricultural irrigation. Sodium (Na+) is one of the ions contributing directly to total water salinity and can be toxic to sensitive crops such as carrots, beans and strawberries [35, 36]. Na+ amounts of the studied fresh water and wastewaters samples varied from 547.56 to 1258.58 mg/l. The main problem with a large amount of sodium is its effect on the soil permeability and the water infiltration. Irrigation water with a high concentration of Na⁺ hardens the soil and makes it compact and waterproof when dry [37]. Based on the literature, sodium, calcium

and magnesium cations can be tolerated with relatively large quantities in the water irrigation but a continuous use of water with a sodium adsorption ratio (SAR) expressing the sodium amount compared to calcium and magnesium of more than 9, such as the fresh water and wastewaters samples used in this study (SAR varied from 18.89 to 36.66 meg/l), entails soil destruction [34] resulting in slower water infiltration and reduced soil aeration [38]. When such soils desiccate, crusting is formed, making plowing difficult and opposes the seed germination and seedling emergence [34]. Tunisian standards NT 106.03 for wastewater reuse did not state the potassium limit values in irrigation water but potassium concentrations of the studied fresh water and wastewaters samples included between 24.5 and 53.11 mg/l exceeded the threshold fixed by Peterson (1999) [39] which is limited to 0.2 mg/l. High concentarations of potassium may introduce a magnesium deficiency and iron chlorosis and an imbalance of magnesium and potassium may be toxic, but the effects of both can be reduced by high calcium levels [40]. The chloride anion (Cl⁻) concentration of the tested samples varied from 450 to 1250 mg/l and was in accordance with NT 106.03 Tunisian standards [4]. In contrary Ayers and Westcot (1985) [35] fixed a water chloride content limit for

Vol-3, Issue-1, Jan-Feb- 2018 ISSN: 2456-1878

irrigation equal to 300 mg/l and considered that high chloride concentrations in irrigation water increase the osmotic pressure, reducing crop growth due to low water availability to plant. While Karaivazoglou et al. (2005) [41] reported that using irrigation water with high concentration of chloride, an essential element for plant growth, may be beneficial to plant development. There is no limit bicarbonates (HCO3-) values used for agricultural irrigation water [4]. According to Peterson (1999) [39] bicarbonates concentration should not exceed 25 mg/l for annual plants. Consequently, the analyzed water and wastewaters (504.9-1285.2 mg/l) did not respect the recommended Peterson limit. Park et al. (2014) [33] reported that the presence of HCO3- ions in excess in irrigation water may harm the plant mineral nutrition through its effects on the uptake and metabolism of nutrients, causing unsightly foliar deposits on leaf tissue and precipitates salts. For trace metallic elements, their concentrations in all types of water mentioned above and used for irrigation, did not exceed the values fixed by the Tunisian standard NT 106.03 [4] governing the treated wastewater reuse in agriculture and Peterson (1999) [39] limits. Well water, used as a control, had higher concentrations in Cd2+, Co2+, Cr2+ and Pb2+ metallic ions and was more saline than the urban wastewater types tested in the present study. This may be due to the fact that the well from which this water was brought is located in the Oued-Souhil region near Nabeul in northeastern Tunisia, constituting since the eighties a management and control of treated wastewater reuse and sewage sludge amendment pilot site [42]. Hussain and Al-Saati (1999) [43] affirmed that irrigation water is the main source of adding salts to the soil and during irrigation with saline water, a leaching of salts directly related to water movement occurs and crops remove only small amounts of salt [44]. Thus in Oued-Souhil region, the groundwater (water wells), will be increasingly saline and will accumulate the MTE contained in treated wastewater used for irrigation. Scientists estimated that parameters such as BOD₅, COD and TSS can provide useful information depending on the final use of reclaimed water [45]. For this, determination of the organic load in the studied wastewaters was performed through calculation of BOD₅ and COD. Gori et al. (2008) [46] conducted experiments to verify the possibility of reusing industrial wastewater of comparable quality to that used in this study (originated from textile (70%) and domestic (30%) activities) for the irrigation of ornamental shrubs. They found that some of them (Buxus and Pistacia) showed no signs of toxicity, while others (Viburnum and Photinia) showed greater sensitivity especially during sprinkle irrigation.

It has been proved in this study that germination rate

variation of Henna seeds was not significantly depending on irrigation water quality. Thus, raw and secondary treated urban and industrial wastewaters used for irrigation of L. inermis seeds did not affect their germination rate. According to Rodosevich et al. (1997) [47] this will not have influence on their productivity. In contrary, seed germination rate, biomass production and root development of other species such as Pisum sativum, Lens esculentum and Cicer arietinum were reduced under irrigation with 50% (an amount of 50% wastewater dissolved in Tap water) and 100% concentrated urban and industrial wastewaters [48]. It is possible that wastewater organic compounds may alleviate some negative impacts. Panasker and Pawar (2011) [49] considered that 20% wastewater concentration does not inhibit seeds germination and seedling growth but at higher concentrations (60%, 80% and 100% concentrations) they are affected. The parameter moisture content did not show significant variations with the irrigation water quality factor. In the literature, seeds moisture content varied with plants species because the plant species groups have different functional traits related to water use like water content, dry matter content and moisture content due to their phylogenetical differences and their different respective life history characteristics [50]. Huma et al. (2012) [16] revealed that the most decrease of seeds moisture content under raw domestic and industrial wastewaters irrigation was obtained for the species Coriandrum sativum and Nigella sativa. While, the lowest decrease, was observed for Brassica juncea and Trigonella foenum-graecum. Root length parameter measured at the end of L. inermis germination assays did not show significant variations based on the water quality used for irrigation. In contrary Yasmin et al. (2011) [51] showed that the root length was unaffected when Lens esculentum varieties was irrigated with raw industrial effluent at a concentration of 10% and an increase of 6.3– 11.64% was detected for 20-60% concentration. Huma et al. (2012) [16] stated that this parameter has decreased for the seeds of the species Brassica juncea, Coriandrum sativum, Nigella sativa and Trigonella foenum-graecum under raw domestic and industrial wastewaters irrigation. For shoot length parameter, variations were significant depending on the irrigation water quality. Therefore, L. inermis shoot length decreased under urban and industrial wastewaters irrigation in both forms raw and secondary treated. These results are similar to those found by Bazai and Achakazai (2006) [52] who studied the effect of treated urban wastewater on germination and seedling growth of Lactuca sativa L. and suggested that shoot length decreased with 75 and 100% concentration.

The multiple linear regression analysis confirmed the ANOVA results indicating that germination rates of

Henna seeds did not differ significantly with the irrigation water quality and seeds pre-treatment factors and had significant variations depending on the incubation condition factor. Thus the regression equation presented the factors of irrigation water quality and seeds pretreatment with lower contributions to the model considered (having respective β absolute values of 0.302 and 2.731) than the incubation condition factor (β = 27.405). Henna seeds presented higher germination rates under incubation in light condition. This confirmed the results approved by the scientists on the light stimulatory effect on seed germination [53, 54]. Small-seeded species like L. inermis. need light to avert germination when they are too deep in soil or under plant shadows that could compete with the seedlings and minimize their chance to survive [55]. Hilhorst and Karssen (1988) [56] explained that during seed germination light induces a chain of events leading to gibberellins biosynthesis and enhances the sensitivity of the seeds to these hormones. Concerning the parameters moisture content, root and shoot lengths, they presented also high contributions to the predictive model of Henna germination rate (with respective β absolute values of 204.255, 49.107 and 35.198) and this can be justified by the significant correlation between all quantitative variables (germination rate, moisture content, root and shoot lengths) as reported by the Pearson test results. For seeds pre-treatment factor, it presented a low contribution to the model considered of Henna germination rate. This can be justified by the fact that L. inermis seeds were able to germinate without any pretreatment when they were exposed to light as it was revealed by the results of this study (mean germination rate varied from 44.16% to 64.58% when the seeds were untreated and incubated in light). Indeed Henna seeds have endogenous non-deep physiological dormancy which requires exposure to light in order to break dormancy [28]. Results showed that pre-treatment of Henna seeds facilitate germination even in absence of light and the maximal germination rate was reached when the seeds were pretreated with 0.5% H₂SO₄ (99.16%).

Parihar et al. (2016) [28] had pre-treated differently the

seeds of L. inermis by heating under different temperature

regime (20, 25, 30, 35°C for 6 hours in a day), leaching

and soaking seeds in water, allowing a germination rate of

up to 90%. For the irrigation water quality factor, the

results showed that the highest germination rates (20.83% for seeds soaked in DW/incubated in darkness – 99.16%

for seeds pre-treated with 0.5% H₂SO₄/incubated in light) were obtained when Henna seeds were irrigated with

treated urban wastewater. This can be explained by the

fact that they were less saline and less loaded by MTE

than well water and raw wastewaters used in the

germination tests. Katembe et al. (1998) [57] and Bojović

et al. (2010) [58] showed negative effect of salinity on seed germination and seedling growth of some crop species such as *Atriplex*, *Brassicaceae* and *Solanaceae* and stated that high NaCl concentrations greater than 400 mM inhibit more seed imbibition, germination and seedling root elongation. Panuccio et al. (2014) [59] demonstrated that saline water used for irrigation of quinoa at low concentrations (100–200 mM of NaCl and 13.36–53.46 mM of MgCl₂) increased the germination rate like pure water used as control.

Vol-3, Issue-1, Jan-Feb- 2018

ISSN: 2456-1878

V. CONCLUSION

The crossing of different experimental conditions namely seeds pre-treatment, seeds incubation condition and water quality (distilled water and well water used as control for comparison and raw and treated urban and industrial wastewaters) used for irrigation, adopted to study the Henna (Lawsonia inermis) germination and seedling growth, showed that well water and secondary treated urban wastewater quality was acceptable for use in agricultural irrigation. Germination rate variation of Henna seeds was not significant based on water quality used for irrigation and seeds pre-treatment and was significant according to incubation condition. In fact, the germination performance of Henna seeds was obtained with seeds pre-treatment by 0.5% sulfuric acid, watering by secondary treated urban wastewater and exposure to the light. While, their moisture content variation was significant according to the type of seeds pre-treatment and the incubation condition and was not significant based on the quality of irrigation water samples tested here. Shoot length of *L. inermis* seeds varied significantly with seeds pre-treatment, incubation condition and irrigation water quality. Whereas, root length parameter did not shows significant variations based on these three studied factors. Statistical study showed that irrigation water quality, seeds pre-treatment, incubation condition, moisture content, shoot and root lengths were predictive of the germination rate score. The low contribution of the irrigation water quality factor to the model considered of the germination rate reflected the tolerance of Henna to different types of irrigation water. So L. inermis can be considered as a metal-tolerant plant which can maintain its germination under wastewater irrigation condition. At early growth stage, treated urban wastewater could be considered as potent water for L. inermis irrigation. Further studies should be done for monitoring L. inermis agronomic behavior and its mineral and MTE composition for the rest of growth stages.

REFERENCES

[1] Garcia, X., Pargamen, D. (2015). Reusing wastewater to cope with water scarcity: Economic,

- social and environmental considerations for decision-making. *Resources, Conservation and Recycling*, 101, 154-166. 10.1016/j.resconrec.2015.05.015
- [2] FAO. (2013). The state of food and agriculture Food systems for better nutrition, Food and agriculture organization of the united nations.
- [3] ONAS. (2016). Annual report of the year 2016, The National Sanitation Utility, Retrieved from http://www.onas.nat.tn/Fr/index.php?code=3, accessed during Janury 2018.
- [4] INNORPI. (1989). NT 106.03: Environmental Protection - Use of reclaimed water for agricultural purposes - Physical, chemical and biological specifications (in French). Tunisian National Institute of Standardization and Industrial Property.
- [5] Gatta, G., Libutti, A., Beneduce, L., Gagliardi, A., Disciglio, G., Lonigro, A., Tarantino, E. (2016). Reuse of treated municipal wastewater for globe artichoke irrigation: assessment of effects on morpho-quantitative parameters and microbial safety of yield, *Scientia Horticulturae*, 213, 55-65. 10.1016/j.scienta.2016.10.011
- [6] Rejeb, S. (1992). Irrigation d'un sudangrass avec des eaux usées traitées-Effet fertilisant. *Fourrages*, 130, 171-179.
- [7] Alejandra Fonseca-Salazar, M., Dìaz-Ávalos, C., Castañón-Martìnez, M.T., Tapia-Palacios, M.A., Mazari-Hiriart, M. (2016). Microbial indicators, opportunistic bacteria, and pathogenic protozoa for monitoring urban wastewater reused for irrigation in the proximity of a megacity. EcoHealth, 13(4), 672-686. 10.1007/s10393-016-1172-2
- [8] Drechsel, P., Scott, C.A., Raschid-Sally, L., Redwood, M., Bahri, A. (2010). Wastewater irrigation and health: assessing and mitigation risks in low-income countries, Earthscan-IDRC-IWMI, The International Development Research Centre. Retrieved from http://www.idrc.ca/en/ev-149129-201-1-DO TOPIC.html
- [9] Sharma, A., Katnoria, J.K., Nagpal, A.K. (2016). Heavy metals in vegetables: screening health risks involved in cultivation along wastewater drain and irrigating with wastewater, *SpringerPlus*, 5, 488. 10.1186/s40064-016-2129-1
- [10] WHO. (2006). Guidelines for the safe use of wastewater, excreta and greywater-Volume 2: Wastewater use in agriculture, Water sanitation hygiene, The World Health Organization.
- [11] WHO. (1989). The use of wastewater in agriculture and aquaculture: recommendations with sanitary aims, WHO Technical Report Series number 778, The World Health Organization.

- [12] Pedrero, F., Kalavrouziotis, I., Alarcón, J.J., Koukoulakis, P., Asano, T. (2010). Use of treated municipal wastewater in irrigated agriculture-Review of some practices in Spain and Greece. Agricultural Water Management, 97(9), 1233-1241. 10.1016/j.agwat.2010.03.003
- [13] OJRT. (1994). Article number 52 of the Official Journal of the Republic of Tunisia of the 5 Jully 1994. Official printing office of the Tunisian Republic. Govt. of Tunisia.
- [14] Vernay, P., Austruy, A., Gauthier-Moussard, C., Hitmi, A. (2009). Germination et fonctionnement du système photosynthétique des végétaux comme bioindicateurs de pollution des sols. *Revue Étude et Gestion des Sols*, 16(3-4), 349-357. http://www.afes.fr/afes/egs/EGS_16_3_vernay.pdf
- [15] Crowe, A.U., Plant, A.L., Kermode, A.R. (2002). Effects of an industrial effluent on plant colonization and on the germination and post-germinative growth of seeds of terrestrial and aquatic plant species. *Environmental Pollution*, 117, 179-189. http://www.ceaa.gc.ca/050/documents_staticpost/cear ref_37519/44851/m.pdf
- [16] Huma, Z., Naveed, S., Rashid, A., Ullah, A., Khattak, I. (2012). Effects of domestic and industrial waste water on germination and seedling growth of some plants. *Current Opinion in Agriculture*, 1(1), 27-30.
- [17] Semwal, B.R., Semwal, D.K., Combrinck, S., Cartwright-Jones, C., Viljoen A. (2014). *Lawsonia inermis* L. (Henna): ethnobotanical, phytochemical and pharmacological aspects. *Journal of Ethnopharmacology*, 155,80-103. 10.1016/j.jep.2014.05.042
- [18] Enneb, H., Ahmad, A.M. (2016). Germination behaviour of *Lawsonia inermis* L. as influenced by polyethylene glycol (PEG), *Dialogo Journal*, 3(1), 173 179. 10.18638/dialogo.2016.3.1.16
- [19] AFNOR. (2001). Water quality Determination of pH: NF T90-008, French Standards Association.
- [20] AFNOR. (1994). Water quality-Determination of electrical conductivity: NF T90-031, French Standards Association.
- [21] AFNOR. (2001). Water quality-Determination of chemical oxygen demand (COD): NF T 90-101, French Standards Association.
- [22] AFNOR. (1998). Water quality-Determination of biochemical oxygen demand after 5 days (BOD₅): NF EN 1899-1, French Standards Association.
- [23] AFNOR. (2005). Water quality-Determination of suspended solids - Method by filtration through glass fibre filters: NF EN 872, French Standards Association.

- [24] Belcher, R., Macdonald, A.M.G., Parry, E. (1957). On mohr's method for the determination of chlorides, *Analytica Chimica Acta*, 16, 524-529. 10.1016/S0003-2670(00)89979-1
- [25] Rodier, J., Legube, B., Merlet, N. (2009). Water analysis (9th ed.), Dunod, Paris.
- [26] Ringbom, A., Pensar, G., Wänninen, E. (1958). A complexometric titration method for determining calcium in the presence of magnesium. *Analytica Chimica Acta*, 19, 525-531. 10.1016/S0003-2670(00)88213-6
- [27] APHA., AWWA., WEF. (2012). Standard methods for the examination of water and wastewater. 22nd edition, American Public Health Association, American Water Works Association and Water Environment Federation.
- [28] Parihar, S.S., Dadlani, M., Mukhopadhyay, D., Lal, S.K. (2016). Seed dormancy, germination and seed storage in Henna (*Lawsonia inermis*). *Indian Journal* of Agricultural Sciences, 86(9), 1201–1207. 10.1199/tab.0119
- [29] Wang, X.X., Sun, H.J., Liu, Y., Chen, Y.T., Feng, D.L., Li S. (2012). Effects of treating with concentrated sulfuric acid on the seed germination of ten *Hibiscus hamabo* provenance families. *Ying yong sheng tai xue bao/The journal of applied ecology*, 23(11), 2968-2974.
- [30] Khaleel, R.I., Ismail, N., Ibrahim, M.H. (2013). The impact of waste water treatments on seed germination and biochemical parameter of *Abelmoschus esculentus* L. *Procedia Social and Behavioral Sciences*, 91, 453 460. 10.1016/j.sbspro.2013.08.443
- [31] Uyanik, G.K., Güler, N. (2013). A study on multiple linear regression analysis. *Procedia Social and Behavioral Sciences*, 106, 234-240. 10.1016/j.sbspro.2013.12.027
- [32] R Development Core Team. (2016). R: a language and environment for statistical computing. The R Foundation for Statistical Computing. Retrieved from http://www.R-project.org, accessed during Janury 2018.
- [33] Park, D.M., White, S.A., Menchyk, N. (2014). Assessing irrigation water quality for pH, salts & alkalinity. *Journal of Extension*, 52(6), 1-9. https://www.joe.org/joe/2014december/pdf/JOE_v52 6tt8.pdf
- [34] Akinyemi, J.O., Souley, S.O. (2014). Monitoring the quality of some sources of irrigation water in different parts of Ogun state, Nigeria. *IERI Procedia*, 9, 123-128. 10.1016/j.ieri.2014.09.051
- [35] Ayers, R.S., Westcot, D.W. (1985). Water quality for agriculture, FAO irrigation and drainage Paper No

- 29, Rev 1. Food and Agriculture Organization of the United Nations, Rome, Italy.
- [36] Shakir, E., Zahraw, Z., Hameed, A., Al-Obaidy, M.J. (2017). Environmental and health risks associated with reuse of wastewater for irrigation. *Egyptian Journal of Petroleum*, 26(1), 95-102. 10.1016/j.ejpe.2016.01.003
- [37] Bielorai, H., Shalhevet, J., Levy, Y. (1983). The effect of high sodium irrigation water on soil salinity and yield of mature grapefruit orchard. *Irrigation Science*, 4(4), 255-266. 10.1007/BF00389648
- [38] Christensen, L.P. (2000). Interpretation of soil and water analysis, UCANR Publications ed., Raisin Production Manual, Volume 3393, University of California (USA): Agriculture & natural resources, pp. 115-120.
- [39] Peterson, H.G. (1999). Water quality and Microirrigation for horticulture, Agriculture et Agroalimentaire Canada, Retrieved from http://www.agr.gc.ca/pfra/water/microirr_e.htm
- [40] Bar-Tal, A., Feigenbaum, S., Sparks, D.L. (1991).
 Potassium-salinity interactions in irrigated corn.
 Irrigation Science, 12(1), 27-35.
 10.1007/BF00190706
- [41] Karaivazoglou, N.A., Papakosta, D.K., Divanidis, S. (2005). Effect of chloride in irrigation water and form of nitrogen fertilizer on Virginia (flue-cured) tobacco. *Field Crops Research*, 92(1), 61–74. 10.1016/j.fcr.2004.09.006
- [42] Jemai, I., Ben Aissa, N., Gallali, T., Chenini, F. (2013). Effects of municipal reclaimed wastewater irrigation on organic and inorganic composition of soil and groundwater in Souhil Wadi area (Nabeul, Tunisia). *Hydrology: Current Reserch*, 4(4), 1-7. 10.4172/2157-7587.1000160
- [43] Hussain, G.H., Al-Saati, A.J. (1999). Wastewater quality and its reuse in agriculture in Saudi Arabia. *Desalination*, 123(2-3), 241-251. http://doi.org/10.1016/S0011-9164(99)00076-4
- [44] Nakayama, F.S., Bucks, D.A. (1986). Trickle irrigation for crop production: design, operation and management, Elsevier Science Publishers, 1st ed., Elsevier Science Publishers, New York.
- [45] Salgot, M., Huertas, E., Weber, S., Dott, W., Hollender, J. (2006). Wastewater reuse and risk: definition of key objectives. *Desalination*, 187(1), 29 40. 10.1016/j.desal.2005.04.065
- [46] Gori, R., Lubello, C., Ferrini, F., Nicese, F.P., Coppini, E. (2008). Reuse of industrial wastewater for the irrigation of ornamental plants. *Water Science and Technology*, 57(6):883-889. 10.2166/wst.2008.185.

- [47] Rodosevich, S., Holt, J., Ghersa, C. (1997). Weed ecology, implications for management, Wiley Publishers, 2nd ed. Wiley Publishers, New York.
- [48] Khan, M.G., Danlel, G., Konjit, M., Thomas, A., Eyasu, S.S., Awoke, G. (2011). Impact of textile waste water on seed germination and some physiological parameters in pea (*Pisum sativum L.*), lentil (*Lens esculentum L.*) and gram (*Cicer arietinum L.*). *Asian Journal of Plant Sciences*, 10(4), 269-273. 10.3923/ajps.2011.269.273
- [49] Panasker, D.B., Pawar, R.S. (2011). Effect of textile mill effluent on growth of *Vigna unguiculata* and *Pisum sativum* seedlings. *Indian Journal of Science and Technology*, 4(3), 266-272. http://www.indjst.org/index.php/indjst/article/view/2 9980/25935
- [50] Saura-Mas, S., Lloret, F. (2007). Leaf and shoot water content and leaf dry matter content of Mediterranean woody species with different post-fire regenerative strategies. *Annals of Botany*, 99(3), 545– 554. 10.1093/aob/mcl284
- [51] Yasmin, A., Nawaz, S., Ali, S.M. (2011). Impact of industrial effluents on germination and seedling growth of *Lens esculentum* varieties. *Pakistan Journal of Botany*, 43(6), 2759-2763. http://www.pakbs.org/pjbot/PDFs/43(6)/19.pdf
- [52] Bazai, Z.A., Achakzai, A.K.K.. (2006). Effect of waste water from Quetta city on germination and seedling growth of Lettuce (*Lactuca sativa* L.). *Journal of Applied Sciences*, 6(2), 380-382. http://docsdrive.com/pdfs/ansinet/jas/2006/380-382.pdf
- [53] Comrie, A.A.D. (1926). The effect of light on germination of seeds, *Journal of the Institute of Brewing*, 32(1), 50-53. 10.1002/j.2050-0416.1926.tb04985.x
- [54] Eckstein, A., Jagiełło-Flasińska, D., Lewandowska, A., Hermanowicz, P., Appenroth, K.J., Gabryś, H. (2016).Mobilization of storage materials during light-induced germination of tomato (Solanum Plant lycopersicum) seeds. Physiology and Biochemistry, 105. 271-281. 10.1016/j.plaphy.2016.05.008
- [55] Geneve, R.L. (2003). Impact of temperature on seed dormancy. HortScience, 38(3), 336-341. http://hortsci.ashspublications.org/content/38/3/336.f ull.pdf+html
- [56] Hilhorst, H.W.M., Karssen, C.M. (1988). Dual effect of light on the gibberellin- and nitrate-stimulated seed germination of *Sisymbrium officinale* and *Arabidopsis thaliana*. *Plant Physiology*, 86(2), 591-597. 0032-0889/88/86/0591/07/\$OI.00/0

- [57] Katembe, W.J., Ungar, I.A., Mitchell, J.P. (1998). Effect of salinity on germination and seedling growth of two *Atriplex* species (*Chenopodiaceae*). *Annals of Botany*, 82(2), 167–175. 10.1006/anbo.1998.0663
- [58] Bojović, B., Đelić, G., Topuzović, M., and Stanković, M. (2010). Effects of NaCl on seed germination in some species from families *Brassicaceae* and *Solanaceae*. *Kragujevac Journal of Science*, 32, 83-87. https://www.pmf.kg.ac.rs/KJS/volumes/kjs32/kjs32b ojovicdjelic83.pdf
- [59] Panuccio, M.R., Jacobsen, S.E., Akhtar, S.S., Muscolo, A. (2014). Effect of saline water on seed germination and early seedling growth of the halophyte quinoa. *AoB Plants*, 6, pp 1-18. 10.1093/aobpla/plu047